# CARMIGNAC PORTFOLIO GRANDE EUROPE E EUR ACC

Recommended minimum investment horizon:

LOWE	R RISK	(	HIGHER RISK				
1	2	3	4*	5	6	7	

LUXEMBOURG SICAV SUB-FUND

LU0294249692 Weekly factsheet - 11/04/2025

# **INVESTMENT OBJECTIVE**

Equity fund focused on stock-picking across European markets. The investment process is based on fundamental bottom-up analysis. Stock selection focuses on identifying and valuing the stocks of companies with attractive long-term growth prospects, as demonstrated by their high, sustainable profitability, ideally combined with internal or external reinvestment. Investments are then made in the names with appealing asymmetric risk/return profiles. The fund aims to outperform its reference indicator over 5 years and to generate capital growth, while implementing a socially responsible investment approach formalised by a sustainable investment objective.

### PERFORMANCE (%) (Net of fees)

	Fund	Reference Indicator
Week	-0.15	-1.87
Month	-10.17	-8.96
Beginning of the year	-11.10	-3.33
5 Years	37.36	65.97

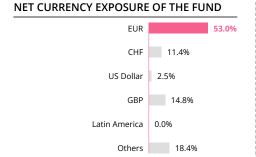
#### ANNUAL PERFORMANCE (%) (Net of fees)

	2024	2023	2022	2021	2020	2019	2018	2017	2016	2015
E EUR Acc	10.43	13.90	-21.68	20.83	13.38	33.98	-10.28	9.69	4.61	-2.13
Reference Indicator	8.78	15.81	-10.64	24.91	-1.99	26.82	-10.77	10.58	1.73	9.60

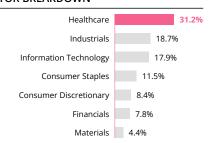
Past performance is not necessarily indicative of future performance. Performances are net of fees (excluding possible entrance fees charged by the distributor).

## ASSET ALLOCATION


Equities	95.1%
Developed Countries	95.1%
Germany	20.8%
Denmark	12.1%
Spain	1.1%
France	21.3%
Ireland	4.0%
Italy	5.4%
Netherlands	11.6%
United Kingdom	2.5%
Sweden	4.9%
Switzerland	11.4%
Cash, Cash Equivalents and Derivatives Operations	4.9%



# SECTOR BREAKDOWN



#### CAPITALISATION BREAKDOWN





M. Denham

## **KEY FIGURES**

Equity Investment Rate	95.1%
Net Equity Exposure	95.1%
Number of Equity Issuers	42
Active Share	80.6%

## **PROFILE**

#### **FUND**

SFDR Fund Classification: Article 9

**Domicile:** Luxembourg **Fund Type:** UCITS

**Legal Form:** SICAV eligible for the PEA **SICAV Name:** Carmignac Portfolio

Fiscal Year End: 31/12

Subscription/Redemption: Daily

Order Placement Cut-Off Time: Before 18:00

(CET/CEST)

Fund Inception Date: 30/06/1999

## SHARE

**Dividend Policy:** Accumulation **Date of 1st NAV:** 30/04/2007 **Base Currency:** EUR

### **FUND MANAGER(S)**

Mark Denham since 17/11/2016

#### REFERENCE INDICATOR

MSCI Europe NR index.



<sup>\*</sup> For the share class Carmignac Portfolio Grande Europe E EUR Acc. Risk Scale from the KID (Key Information Document). Risk 1 does not mean a risk-free investment. This indicator may change over time. Until 31 December 2024, the Fund's reference indicator was Stoxx Europe 600 NR index. Performances are presented using the chaining method.

#### CARMIGNAC PORTFOLIO GRANDE EUROPE E EUR ACC

#### **TOP TEN**

Name	Country	Sector	%
ASML HOLDING NV	Netherlands	Information Technology	5.6%
SAP SE	Germany	Information Technology	5.5%
NOVO NORDISK A/S	Denmark	Healthcare	5.2%
L'OREAL SA	France	Consumer Staples	5.1%
SCHNEIDER ELECTRIC SE	France	Industrials	3.9%
HERMES INTERNATIONAL SCA	France	Consumer Discretionary	3.5%
BEIERSDORF AG	Germany	Consumer Staples	3.3%
DEMANT A/S	Denmark	Healthcare	3.1%
ASSA ABLOY AB	Sweden	Industrials	3.0%
DASSAULT SYSTEMES SE	France	Information Technology	2.7%
Total			40.9%

#### **EQUITY DERIVATIVES**

Short	Long
_	_

# **CHARACTERISTICS**

Share Class	Date of 1st NAV	Bloomberg	ISIN	Management Fee	Entry costs <sup>(1)</sup>	Exit costs <sup>(2)</sup>	Management fees and other administrative or operating costs <sup>(3)</sup>	Transaction costs <sup>(4)</sup>	Performance fees <sup>(5)</sup>	Minimum Initial Subscription <sup>(6)</sup>
E EUR Acc	30/04/2007	CAREURE LX	LU0294249692	Max. 2.25%	_	_	2.55%	0.64%	20%	_

(1) We do not charge an entry fee. (2) We do not charge an exit fee for this product. (3) of the value of your investment per year. This estimate is based on actual costs over the past year. (4) of the value of your investment per year. This is an estimate of the costs incurred when we buy and sell the investments underlying the product. The actual amount varies depending on the quantity we buy and sell. (5) when the share class overperforms the Reference indicator during the performance period. It will be payable also in case the share class has overperformed the reference indicator but had a negative performance. Underperformance is clawed back for 5 years. The actual amount will vary depending on how well your investment performs. The aggregated cost estimation above includes the average over the last 5 years, or since the product creation if it is less than 5 years. (6) Please refer to the prospectus for the minimum subsequent subscription amounts. The prospectus is available on the website: www.carmignac.com.

# MAIN RISKS OF THE FUND

**EQUITY:** The Fund may be affected by stock price variations, the scale of which is dependent on external factors, stock trading volumes or market capitalization. **CURRENCY:** Currency risk is linked to exposure to a currency other than the Fund's valuation currency, either through direct investment or the use of forward financial instruments. **DISCRETIONARY MANAGEMENT:** Anticipations of financial market changes made by the Management Company have a direct effect on the Fund's performance, which depends on the stocks selected.

The Fund presents a risk of loss of capital.

# **IMPORTANT LEGAL INFORMATION**

Source: Carmignac at 11/04/2025. **This document is intended for professional clients.** Copyright: The data published in this presentation are the exclusive property of their owners, as mentioned on each page. From 01/01/2013 the equity index reference indicators are calculated net dividends reinvested. This document may not be reproduced, in whole or in part, without prior authorisation from the management company. This document does not constitute a subscription offer, nor does it constitute investment advice. Access to the Fund may be subject to restrictions with regard to certain persons or countries. The Fund is not registered in North America, in South America, in Asia nor is it registered in Japan. The Funds are registered in Singapore as restricted foreign scheme (for professional clients only). The Fund has not been registered under the US Securities Act of 1933. The Fund may not be offered or sold, directly or indirectly, for the benefit or on behalf of a U.S. person, according to the definition of the US Regulation S and/or FATCA. The Fund presents a risk of loss of capital. The risks and fees are described in the KID (Key Information Document). The Fund's prospectus, KIDs and annual reports are available at www.carmignac.com, or upon request to the Management Company. The KID must be made available to the subscriber prior to subscription. The Management Company can cease promotion in your country anytime. Investors have access to a summary of their rights in English on the following link at section 5: https://www.carmignac.com/en\_US/regulatory-information. - In Switzerland, the Fund's respective prospectuses, KIDs and annual reports are available at www.carmignac.com/en\_US/regulatory-information. - In Switzerland, the Fund's respective prospectuses, KIDs and annual reports are available at www.carmignac.co., or through our representative in Switzerland, CACEIS (Switzerland) S.A., Route de Signy 35, CH-1260 Nyon.The paying agent is CACEIS Bank, Montrouge, Nyon Branch / Switzerland, Route de Signy 35,

CARMIGNAC GESTION, 24, place Vendôme - F-75001 Paris - Tél : (+33) 01 42 86 53 35 Investment management company approved by the AMF Public limited company with share capital of € 13,500,000 - RCS Paris B 349 501 676 CARMIGNAC GESTION Luxembourg, - City Link - 7, rue de la Chapelle - L-1325 Luxembourg - Tel : (+352) 46 70 60 1 Subsidiary of Carmignac Gestion - Investment fund management company approved by the CSSF Public limited company with share capital of € 23,000,000 - RCS Luxembourg B 67 549

