CARMIGNAC CREDIT 2027 E EUR YDIS

Recommended minimum investment horizon:

| LOWE | R RISK | | | H | HIGHER | RISK |
|------|--------|---|---|---|--------|------|
| 1 | 2* | 3 | 4 | 5 | 6 | 7 |

FRENCH MUTUAL FUND (FCP)

FR0014008215 Monthly Factsheet - 31/05/2024

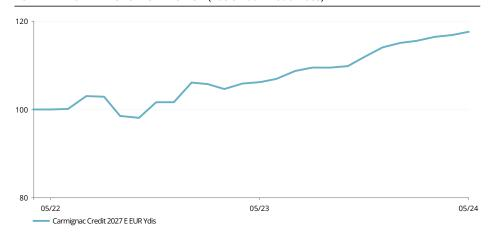
INVESTMENT OBJECTIVE

Carmignac Credit 2027 is a target date fund implementing a carry strategy that includes both private and public issuers. The Fund benefits from both the strong expertise of its management team and a disciplined investment process that enables a rigorous selection of securities. Carmignac Credit 2027 targets appreciation of invested capital in line with its carry strategy on a five-year horizon, while giving investors the opportunity for early recovery of their investment if the Fund's internal rate of return hits one of the thresholds stated in the prospectus before maturity. The investment objective differs depending on the category of units subscribed.

PERFORMANCE

Past performance is not necessarily indicative of future performance. Performances are net of fees (excluding possible entrance fees charged by the distributor).

FUND PERFORMANCE SINCE LAUNCH (Basis 100 - Net of fees)



CUMULATIVE AND ANNUALIZED PERFORMANCE (as of 31/05/2024 - Net of fees)

| | Cumulative I | Annualised Performance (%) | |
|------------|--------------|----------------------------|---------------------|
| | 1 Year | Since 03/05/2022 | Since 03/05/2022 |
| E EUR Ydis | 10.99 | 17.61 | 8.10 |

ANNUAL PERFORMANCE (%) (Net of fees)

| | 2023 | 2022 |
|------------|-------|------|
| E EUR Ydis | 12.43 | 1.57 |

STATISTICS (%)

Calculation: Weekly basis

| | 1 Year | Launch |
|-----------------|-----------|--------|
| Fund Volatility | 1.9 | 4.1 |
| Sharpe Ratio | 5.8 | 1.9 |







. Verlé

A. Deneuville

F. Viros

KEY FIGURES

| Modified Duration | 1.9 |
|--|------|
| Yield to Maturity (EUR) ⁽¹⁾ | 5.8% |
| Average Rating | BBB+ |
| Average Coupon | 6.0% |
| Number of Bond Issuers | 261 |
| Number of Bonds | 379 |

(1) Calculated at the fixed income bucket level.

FUND

SFDR Fund Classification: Article 8

Domicile: France Fund Type: UCITS Legal Form: FCP Fiscal Year End: 30/06

Subscription/Redemption: Daily

Order Placement Cut-Off Time: Before 13:00

(CET/CEST)

Fund Inception Date: 02/05/2022 Fund AUM: 1318M€ / 1431M\$ ⁽²⁾

Fund Currency: EUR

SHARE

Dividend Policy: Distribution Date of 1st NAV: 03/05/2022 Base Currency: EUR Share class AUM: 0.17M€

NAV: 116.29€

FUND MANAGER(S)

Pierre Verlé since 02/05/2022 Alexandre Deneuville since 02/05/2022 Florian Viros since 02/05/2022

OTHER ESG CHARACTERISTICS

| Minimum % Taxonomy Alignment 09 | % |
|--|----|
| Minimum % Sustainable Investments 09 | 6 |
| Principal Adverse Impact Indicators Ye | 25 |



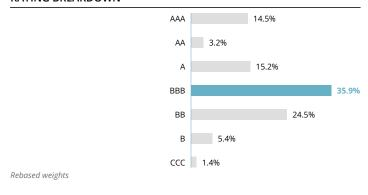
^{*} For the share class Carmignac Credit 2027 E EUR Ydis. Risk Scale from the KID (Key Information Document). Risk 1 does not mean a risk-free investment. This indicator may change over time. (2) Exchange Rate EUR/VISD as of 31/05/2024.

CARMIGNAC CREDIT 2027 E EUR YDIS

ASSET ALLOCATION

| Bonds | 96.7% |
|--|-------|
| Developed Countries Corporate Bonds | 49.2% |
| Consumer Discretionary | 4.39 |
| Consumer Staples | 1.39 |
| Energy | 4.39 |
| Financials | 32.29 |
| Healthcare | 0.5 |
| Industrials | 2.5 |
| Information Technology | 0.4 |
| Materials | 1.0 |
| Real Estate | 1.1 |
| Communication Services | 0.8 |
| Utilities | 0.7 |
| Emerging Markets Corporate Bonds | 12.39 |
| Consumer Discretionary | 1.7 |
| Consumer Staples | 0.5 |
| Energy | 1.4 |
| Financials | 7.1 |
| Healthcare | 0.3 |
| Industrials | 1.2 |
| Real Estate | 0.19 |
| Communication Services | 0.0 |
| Utilities | 0.0 |
| Collateralized Loan Obligation (CLO) | 35.29 |
| quities | 0.09 |
| ash, Cash Equivalents and Derivatives Operations | 3.39 |

RATING BREAKDOWN



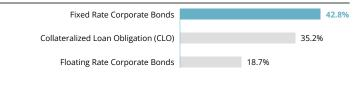
GEOGRAPHIC BREAKDOWN



TOP TEN - BONDS

| Name | Country | Rating | % |
|--|------------|------------------|------|
| BANQUE INTERNATIONALE A LUXEMBOURG 4.82% 24/05/2027 | Luxembourg | Investment Grade | 1.1% |
| BANCO SANTANDER 09/01/2029 | Spain | Investment Grade | 1.1% |
| US BANCORP 4.63% 21/05/2027 | USA | Investment Grade | 1.1% |
| BIRKENSTOCK FINANCING 5.25% 03/07/2024 | Germany | High Yield | 1.1% |
| BORR IHC LTD / BORR FINANCE 10.00% 15/11/2025 | Mexico | High Yield | 0.9% |
| MBH BANK NYRT 19/10/2026 | Hungary | High Yield | 0.9% |
| OTP BANK NYRT 05/10/2026 | Hungary | Investment Grade | 0.8% |
| DAVIDE CAMPARI-MILANO 1.25% 06/07/2027 | Italy | Investment Grade | 0.8% |
| BNP PARIBAS 13/01/2028 | France | Investment Grade | 0.8% |
| PIRAEUS BANK 05/12/2028 | Greece | High Yield | 0.7% |
| Total | | | 9.4% |

FIXED INCOME BREAKDOWN





PORTFOLIO ESG SUMMARY

The binding elements of the investment strategy used to select investments, and to attain each of the environmental or social characteristics promoted by this financial product, are:

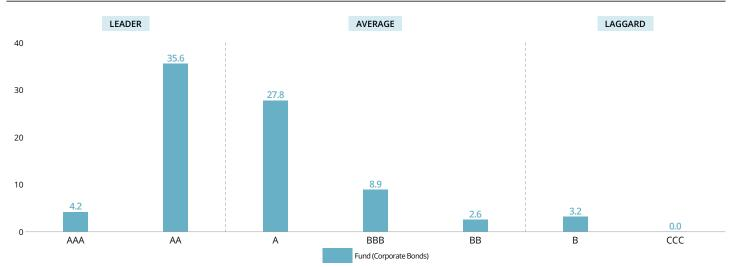
- The investment universe for corporate bonds is actively reduced by at least 20%;
- Securitization instruments rated D and E in the START proprietary ESG tools are excluded from the fund's investment universe;
- ESG analysis is applied to at least 90% of securities.

| PORTFOLIO ESG COVERAGE | |
|------------------------------------|-------|
| Number of issuers in the portfolio | 196 |
| Number of issuers rated | 185 |
| Coverage Rate | 94.4% |

ESG SCORE Carmignac Credit 2027 E EUR Ydis A Source: MSCI ESG

MSCI ESG SCORE PORTFOLIO

Source: Carmignac



Source: MSCI ESG Score. ESG Leaders represent companies rated AAA and AA by MSCI. ESG Average represent companies rated A, BBB, and BB by MSCI. ESG Laggards represent companies rated B and CCC by MSCI. Portfolio ESG Coverage: 82.6%

TOP 5 ESG RATED PORTFOLIO HOLDINGS

| Company | Weight | ESG Rating |
|----------------------|--------|------------|
| FINNAIR PLC | 0.3% | AAA |
| KERING SA | 0.3% | AAA |
| LA BANQUE POSTALE SA | 0.1% | AAA |
| DNB BANK ASA | 0.1% | AAA |
| 3I GROUP PLC | 0.0% | AAA |
| Source: MSCI ESG | | |



GLOSSARY

Active Management: An investment management approach where a manager aims to beat the market through research, analysis and their own judgement. See also Passive management.

Bottom up investing: Investment based on analysis of individual companies, whereby that company's history, management, and potential are considered more important than general market or sector trends (as opposed to top down investing).

Carmignac Proprietary Scoring System (START): START is our proprietary ESG system and stands for "System for Tracking and Analysis of a Responsible Trajectory". Our ESG research system blends third-party data sources with our in-house views, to provide a comprehensive analysis on companies regarding ESG risks and opportunities-analysis which constitutes a cornerstone of our Funds' investment process.

Credit cycle: A credit cycle describes the different phases of access to credit by borrowers. It alternates between periods of easily accessible funds to borrow due to low interest rates and periods of contraction where lending rules are more restrictive and interest rates are higher.

FCP: Fonds commun de placement (French common fund).

Forward financial instruments: A forward contract is a customized contract between two parties to buy or sell an asset at a specified price on a future date. A forward contract can be used for hedging or speculation, although its non-standardized nature makes it particularly apt for hedging. Unlike standard futures contracts, a forward contract can be customized to any commodity, amount and delivery date. A forward contract settlement can occur on a cash or delivery

High yield: A loan or bond rated below investment grade because of its higher default risk. The return on these securities is generally higher.

Investment grade: A loan or bond that rating agencies have rated AAA to BBB-, generally indicating relatively low default risk.

Modified duration: A bond's modified duration measures the risk attached to a given change in the interest rate. Modified duration of +2 means that for an instantaneous 1% rate increase, the portfolio's value would drop by 2%.

Non-benchmarked: Portfolio construction is a result of Fund manager views and market analysis with no bias to any benchmark.

Rating: The rating measures the creditworthiness of a borrower (bond issuer).

SFDR Fund Classification: Sustainable Finance Disclosure Regulation (SFDR) 2019/2088. EU Act that requires asset managers to classify funds into categories, "Article 8" funds promote environmental and social characteristics, "Article 9" funds have sustainable investments as a measurable objective. In addition to not promoting environmental or social characteristics, "Article 6" funds have no sustainable objectives. For more information, please refer to https://eurlex.europa.eu/eli/reg/2019/2088/oj

UCITS: Undertakings for Collective Investments in Transferable Securities.

UCITS funds are authorised funds that can be sold in any country in the EU. UCITS III regulations allow funds to invest in a wider range of financial instruments, including derivatives.

Yield to Maturity (EUR): The Yield to Maturity (EUR) is the estimated annual rate of return in EUR expected on a bond if held until maturity and assuming all payments made as scheduled and reinvested at this rate. For perpetual bonds, the next call date is used for computation. Note that the yield shown does not take into account fees and expenses of the Fund. The portfolio's YTM (EUR) is the weighted average individual bonds holdings' YTMs (EUR) within the portfolio.

CHARACTERISTICS

| | | | | | | | Management fees | | | Minimum Initial Subscription ⁽⁶⁾ | Single Year Performance (%) | | | | |
|--------------|--------------------|------------|--------------|-------------------|-------------------------------|-------------------|--|-------------------------------------|---|--|-----------------------------|-----|---|-----------------------|---|
| | Date of 1st NAV | Bloomberg | ISIN | Management Fee | Entry costs ⁽¹⁾ | Exit costs (2) | and other administrative or operating costs ⁽³⁾ | Transaction costs ⁽⁴⁾ | | | 31.05.23- | | | 29.05.20- 31.05.21 | |
| A EUR Acc | 03/05/2022 | CACC2AE FP | FR00140081Y1 | Max. 0.9% | Max. 1% | _ | 1.04% | 0.4% | _ | _ | 11.3 | 6.2 | _ | _ | _ |
| A EUR Ydis | 03/05/2022 | CACC2AY FP | FR00140081Z8 | Max. 0.9% | Max. 1% | _ | 1.04% | 0.4% | _ | _ | 11.3 | 6.2 | _ | _ | _ |
| E EUR Acc | 03/05/2022 | CACC2EA FP | FR0014008207 | Max. 1.2% | _ | Max. 1.2% | 1.34% | 0.4% | _ | _ | 11.0 | 6.0 | _ | _ | _ |
| E EUR Ydis | 03/05/2022 | CACC2EY FP | FR0014008215 | Max. 1.2% | _ | Max. 1.2% | 1.34% | 0.4% | _ | _ | 11.0 | 6.0 | _ | _ | _ |
| F EUR Acc | 03/05/2022 | CACC2FE FP | FR0014008223 | Max. 0.5% | _ | _ | 0.64% | 0.4% | _ | _ | 11.8 | 6.6 | _ | _ | _ |
| F FI IR Vdis | 03/05/2022 | CACC2EV EP | ER0014008231 | May 0.5% | _ | _ | 0.64% | 0.4% | _ | _ | 11.8 | 6.6 | _ | _ | _ |

(1) of the amount you pay in when entering this investment. This is the most you will be charged. Carmignac Gestion doesn't charge any entry fee. The person selling you the product will inform you of

the actual charge.
(2) of your investment before it is paid to you

(3) of the value of your investment per year. This estimate is based on actual costs over the past year.
(4) of the value of your investment per year. This is an estimate of the costs incurred when we buy and sell the investments underlying the product. The actual amount varies depending on the quantity we buy and sell.

There is no performance fee for this product.

(6) Please refer to the prospectus for the minimum subsequent subscription amounts. The prospectus is available on the website: www.carmignac.com.

MAIN RISKS OF THE FUND

CREDIT: Credit risk is the risk that the issuer may default. INTEREST RATE: Interest rate risk results in a decline in the net asset value in the event of changes in interest rates. LIQUIDITY: Temporary market distortions may have an impact on the pricing conditions under which the Fund might be caused to liquidate, initiate or modify its positions. DISCRETIONARY MANAGEMENT: Anticipations of financial market changes made by the Management Company have a direct effect on the Fund's performance, which depends on the stocks selected.

The Fund presents a risk of loss of capital.



IMPORTANT LEGAL INFORMATION

Source: Carmignac at 31/05/2024. Copyright: The data published in this presentation are the exclusive property of their owners, as mentioned on each page. From 01/01/2013 the equity index reference indicators are calculated net dividends reinvested. This document may not be reproduced, in whole or in part, without prior authorisation from the management company. This document does not constitute a subscription offer, nor does it constitute investment advice. Access to the Fund may be subject to restrictions with regard to certain persons or countries. The Fund is not registered in North America, in South America, in Asia nor is it registered in Japan. The Funds are registered in Singapore as restricted foreign scheme (for professional clients only). The Fund has not been registered under the US Securities Act of 1933. The Fund may not be offered or sold, directly or indirectly, for the benefit or on behalf of a U.S. person, according to the definition of the US Regulation S and/or FATCA. The Fund presents a risk of loss of capital. The risks and fees are described in the KID (Key Information Document). The Fund's prospectus, KIDs and annual reports are available at www.carmignac.com, or upon request to the Management Company. The KID must be made available to the subscriber prior to subscription. The Management Company can cease promotion in your country anytime. Investors have access to a summary of their rights in English on the following link at section 6: https://www.carmignac.com/en_US/article-page/regulatory-information-1788 - In Switzerland, the Fund's respective prospectuses, KIDs and annual reports are available at www.carmignac.ch, or through our representative in Switzerland, CACEIS (Switzerland), S.A., Route de Signy 35, CH-1260 Nyon. The paying agent is CACEIS and, Montrouge, Nyon Branch / Switzerland, Route de Signy 35, 1260 Nyon. - In the United Kingdom, the Funds' respective prospectuses, KIDs and annual reports are available at www.carmignac.co.u.k, or upon request to the Management Company, or

